

MADE USA:

STANDARD Hangers



401 Arrowhead



402 Straight



403 Horseshoe



403 DBHH **Double Bar Horseshoe**



407 Top Mount



409 I-Shape



410 Teardrop



411 Wide Teardrop



413 Swivel

DESIGNER Hangers



415 Flat Top



416 T-Top



417 Cornered



418 Mourning Star



419 Fleur-de-lis



420 Ranger



421 Fireball



422 Sprocket



423 Vined



424 Wrought Iron

LOW Profile

All standard and designer series hanger styles available with steel or quiet wheel. Steel wheels feature sealed ball bearings that are lifetime lubricated. Wheels are available in all finishes. 3" Quiet Wheel made from a durable polymer material. If there is room you could add the two wheel photos. If not, no problem.

Standard Steel Wheel



Low Profile Wheel



Our Most Popular Accessories



Privi-Loc (0119-7019)

Sliding door locking system with safety opening feature. Jamb mounted.



Cast Iron Raised **Bow Handle** (0117-0054)



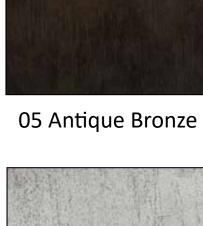
Cast Iron Flush Pull Handle (0117-0099)

Finishes



00 Flat Black








30 Machine Polished



Stainless Steel



25 Unfinished

27 Clear Coated

10-Spoke



74 Machined Copper 60 Weathered Rust



80 Painted Bronze 90 Brushed Nickel Finish


402S Series Aluminum Spoked Wheels

The aluminum spoke wheel is a highly stylized 6" wheel to enhance the design of your Flat Track system. This style wheel is interchangeable with the 142 series.


Gear Head

Mark II









Six Shooter

Texas Star



Soft-closing mechanism to close doors silently and smoothly. The mechanism, concealed behind the track, catches the activator for gentle, even closing. Door weight capacity of 150 lbs. (Pictured from rear view)

Kits

The Kits include all components needed for a standard size opening and are available in all finishes with track lengths of: 5 ft | 6 ft | 7 ft | 8 ft.



Bullet



www.doorhdwe.com





